

# **Contactors**

S310 series

Cam-switch elements for 500 A

Flyer B41.en







#### S310 - Cam-operated switching elements for 500 A

Schaltbau Series S310 cam-operated switching elements are complementary to the well proven S306 and S307 ones. As with these series, versions are available with permanent magnetic blowout and without.

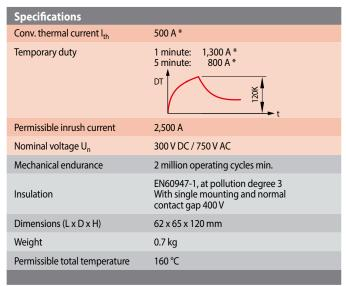
They are suitable for materials handling and rail vehicles, crane controls, bulk goods unloaders, and emergency power supplies.

| Ordering code |  | Example | S310 A |
|---------------|--|---------|--------|
| Series ———    |  |         |        |
| S310          | Cam-operated switching element             |         |        |
| Version ——    |  |         |        |
| Α             | $I_{th} = 500 \text{ A}$ , without blowout |         |        |
| C             | $I_{th} = 500 \text{ A}$ , with blowout    |         |        |

**Arc chamber:** Arc chambers the cam-operated switching elements can be fitted with must be ordered separately.

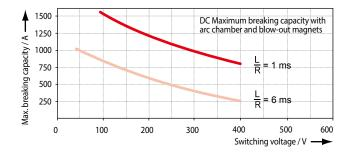
LK-S310

Arc chamber for cam-operated switching element S310

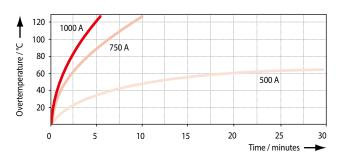


<sup>\*</sup> with wire gauge 2 x 70 mm<sup>2</sup> (AWG 3/0)

## **Maximum breaking capacity**



### **Temperature rise**



#### Circuit and dimension diagram, mounting instructions

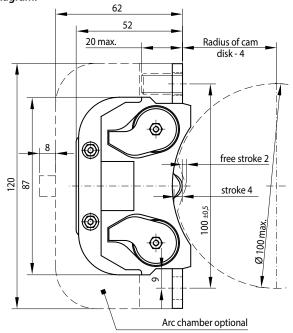
#### Circuit diagram:

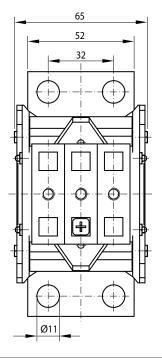
# 7

#### Dimension diagram:

#### Mounting instructions:

- Observe the right polarity when connecting the cables to a camoperated switching element with magnetic blowout. Make sure that the positive wire is connected to the terminal marked "+".
- Cam-operated switching elements can be mounted by means of single terminal bolts. Refer to catalogue B100.en – Single Terminal Bolts, EKS127 Series.
- Cam-operated switching elements are often needed as spare parts for Schaltbau cam contactors. So if you need a spare part please also specify the contactor when you order the switching element.







Find your worldwide contact person. We are here for you, personally!